

HD4DIP

www.honeywellvideo.com

EQUIP™ SERIES TRUE DAY/NIGHT VANDAL DOME NETWORK CAMERA

Honeywell's EQUIP™ Series is an array of IP-based products that have an open architecture platform and utilize a single Application Program Interface (API). The API allows for a common user experience and integration with hybrid Digital Video Recorders (DVRs) and Network Video Recorders (NVRs).

The Honeywell HD4DIP true day/night vandal dome network camera is a high performance, 1/3" CCD network camera offering the latest in digital video surveillance in an ultra compact and vandal resistant camera. It combines world-class video performance with the EQUIP Series IP networking technology providing streaming MPEG-4 images in 4CIF, 2CIF, or CIF resolutions with rates up to 30 frames per second (25 fps for PAL systems).

The HD4DIP camera adapts to varying lighting conditions to ensure the highest picture quality even in extreme low light conditions. When the light level drops too low for accurate video identification in color, the camera automatically switches to black and white video to capture more detail.

The HD4DIP has built-in Power over Ethernet (IEEE 802.3af), which allows power to be supplied to the camera using the network, eliminating the need for a separate power supply and reducing the cost of installation. For additional installation flexibility the unit can also be powered with 12 VDC or 24 VAC.

Market Opportunities

The HD4DIP is a network surveillance solution designed for object recognition that is required in locations where variable light conditions exist. Its discreet, vandal-resistant and outdoor design provides maximum protection against dust, dirt and water and is also impact resistant. This provides optimum performance for both indoor and outdoor applications.

Features

- 4CIF, 2CIF, or CIF resolutions
- 1/3" color CCD, 540 TVL
- Excellent low light performance, down to 0.1 lux
- Camera Sabotage Detection
- MPEG-4 compression
- Remote firmware updates
- Supports both Dynamic and Static IP addresses
- Variable day/night threshold setting to accommodate switching to black and white images in low light
- Multiple levels of password protected remote access prevents unauthorized users from altering system settings

- Includes advanced IP locator software to make system setup easy
- Web server for remote setup of camera video and network parameters
- 12 VDC/24 VAC or PoE IEEE 802.3af choice of power inputs
- IP66 rated, resistant against water and dust
- Supports two-way audio



Honeywell

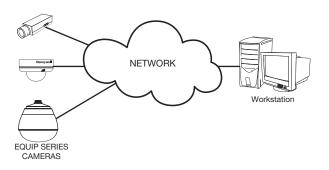
HD4DIP

SPECIFICATIONS

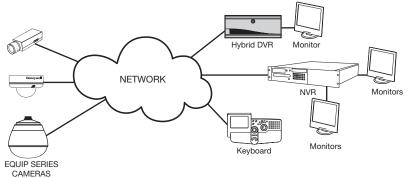
Like all cameras in the EQUIP Series, the HD4DIP uses Honeywell proprietary technology for camera sabotage detection, remote firmware updating and for secure storage of all camera settings. Camera sabotage detection notifies the user when a camera's field of view is altered, blinded or blurred. This ensures the video's integrity and alerts the customer to either a live event or a system problem that is causing disruption to the video stream. Honeywell's technology also allows users to remotely upload firmware to the camera. Setup is quick and easy and can be customized through a Web client or from an NVR or DVR. The built-in Web server provides password protected access to the camera's video and network setup.

System Diagram

Internet Explorer or Honeywell IT Utility



Hybrid DVR or NVR





HD4DIP

SPECIFICATIONS

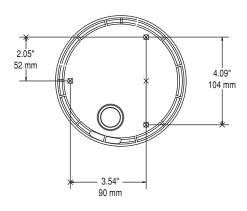
Operational		
Video Standard	NTSC, PAL	
Scanning System	525/60 lines (NTSC), 625/50 lines (PAL)	
Image Sensor	1/3" CCD	
Number of Pixels (H x V)	HD4DIP: 768 x 494 (NTSC) HD4DIPX: 752 x 582 (PAL)	
Minimum Illumination	0.6 lux color/0.4 lux BW @ 50 IRE, F1.3 0.25 lux color/0.15 lux BW @ 30 IRE, F1.3	
Horizontal Resolution	Greater than 540 TVL	
Video Output	1.0 Vp-p @ 75 Ohms	
Sync System	Internal	
S/N Ratio	50 dB or more (AGC off)	
Auto Gain Control	Off/On, selectable	
Automatic Electronic Shutter	1/60-1/100,000 sec (NTSC) 1/50-1/100,000 sec (PAL)	
Automatic Lens Control	DC Iris Level 1-25	
Lens Type	Direct Drive (DC) 2.8 mm to 10.0 mm Vari-focal Auto Iris, F1.3	
White Balance	ATW, User Fixed, AWC (Auto or Manual), Fluorescent, MWB (Manual Mode), Indoor, Outdoor	
Back Light Compensation	Off/On (Low, Mid, High)	
Flickerless	Off/On, switchable	
Gamma	0.45	
Audio/Two-Way	Line in/out	
Electrical		
Input Voltage	12 VDC/24 VAC, PoE IEEE 802.3af	
Input Range	11-16 VDC, 17-28 VAC	
Surge Suppression	1.5 kW transient	
Power Consumption	8 W (max)	
Mechanical		
Dimensions (W x H x D)	See Diagram	
Weight	3.0 lb (1.3 kg) camera only	
Construction	Housing: Aluminum Finish: Cool Gray Powder Coat Dome: Polycarbonate	
Connector	Aux Video Output: 2-pin connector for video test cable Power Input: Removable screw block Alarm I/O: Removable screw block Network: RJ45 connector Audio In: Removable screw block Audio Out: Removable screw block	

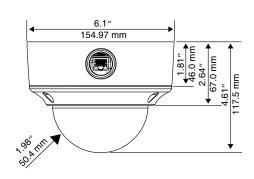
Environmental				
Temperature	Operating: -4°F to 122°F (-20°C to 50°C) Storage: -4°F to 140°F (-20°C to 60°C)			
Relative Humidity	0% to 85%, non-condensing			
Thermostat Operation	Thermostatically controlled to activate <113° F (<45° C)			
Rating	IP66			
IP Specificati	ons			
Video Compression	MPEG-4 Part 2 ((ISO/IEC 14496-2)	SP level 0-3	
Resolutions	4CIF 2CIF CIF	NTSC 704 x 480 704 x 240 352 x 240	PAL 704 x 576 704 x 288 352 x 244	
Frame Rate NTSC/PAL	Up to 30/25 fps	video in all resolut	ions	
Video Streaming	MPEG-4 controllable frame rate and bandwidth. Constant or variable bit rate			
Security	Multiple user access levels with password protection			
Users	1 Administrator,	4 Guests		
Video Access from Web Browser	Camera live view for up to 5 clients. Full control of all camera settings available to administrator			
Minimum Web Browsing Requirements	Pentium IV CPU 2.4 GHz or equivalent AMD, 512 MB RAM, AGP graphics card 32 MB RAM Windows® XP 2000, Internet Explorer 6.0 or later			
Installation and Management Maintenance	Honeywell IP Utility software identifies the IP address, checks status of device			
Supported Protocols	IPv4, HTTP, TCP, RTSP, RTP, ICMP, UDP, IGMP, RTCP, FTN, DNS, DHCP, Bonjour, ARP			
Regulatory				
Emissions	FCC, CE (EN55013)			
Immunity	CE (EN50130-4)			
Safety	EU: 73/23/EEC I	LVD, UL60950		



SPECIFICATIONS

System Compatibility				
Honeywell Products				
Hybrid DVRs				
Fusion IV	Full Featured Hybrid Digital Video Recorder, v4.00.6405 or higher			
NVRs				
Enterprise NVR Series	Enterprise Class Digital Network Video Recorder System, version 5.75 build 19 or higher			
MAXPRO VMS/IP Engine	v R200 SP1 or higher			
Fusion IV	v4.00.6405 or higher			
Third-Party Products				
Refer to the Honeywell Open Tec	chnology Alliance for a comprehensive list of compatible products to which this device is integrated.			
Accessories				
Housing and Mounts				
HD4DIP-PK	Pendant Mount Bracket			
HD4DIP-WK	Wall Mount Bracket			





Ordering	
HD4DIP	EQUIP Series True Day/Night Vandal Dome Network Camera, 540 TVL, 2.8 - 10 mm VFAI, 12 VDC/24 VAC or PoE IEEE 802.3af, NTSC
HD4DIPX	EQUIP Series True Day/Night Vandal Dome Network Camera, 540 TVL, 2.8 - 10 mm VFAI, 12 VDC/24 VAC or PoE IEEE 802.3af, PAL

NOTE: Honeywell reserves the right, without notification, to make changes in product design or specifications.

Automation and Control Solutions

Honeywell Systems 2700 Blankenbaker Pkwy, Suite 150 Louisville, KY 40299 1.800.323.4576 www.honeywell.com

